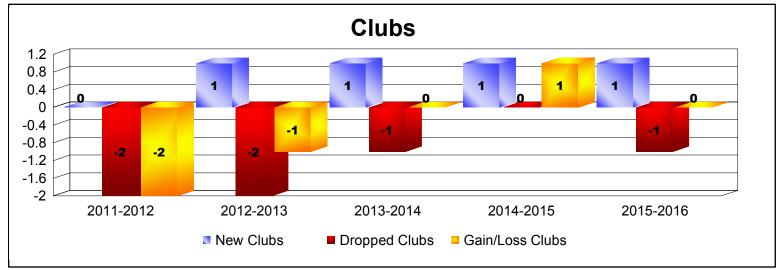
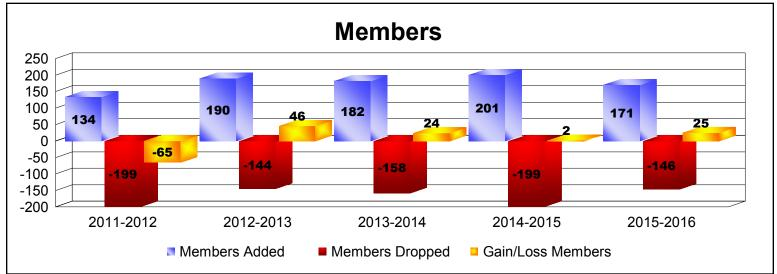
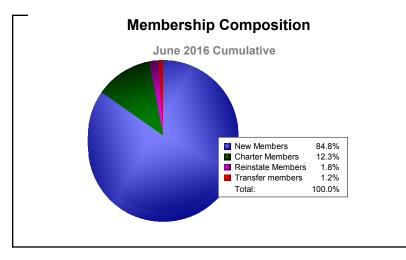
District LD 3

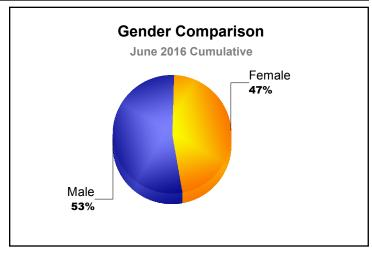
As of June 2016 Cumulative

Year	New Clubs	Dropped Clubs	Gain/ Loss Clubs	New Members	Charter Members	Reinstate Members	Transfer Members	Total Member Added	Total Members Dropped	Gain/ Loss Members
2011-2012	0	-2	-2	121	0	7	6	134	-199	-65
2012-2013	1	-2	-1	152	32	3	3	190	-144	46
2013-2014	1	-1	0	153	22	5	2	182	-158	24
2014-2015	1	0	1	165	28	5	3	201	-199	2
2015-2016	1	-1	0	145	21	3	2	171	-146	25
Average	1	-1	0	147	21	5	3	176	-169	6









MBR0065 Page 1 of 1 9/15/2016 10:42:09AM